


HOW TO ACCESS INDEPENDENT STUDY



Log in

Teacher

Parent

Student

Date of birth:

☒ Remember me

Log in

To log in and view your report you will need to enter the code provided to you by your teacher.

Log in with:

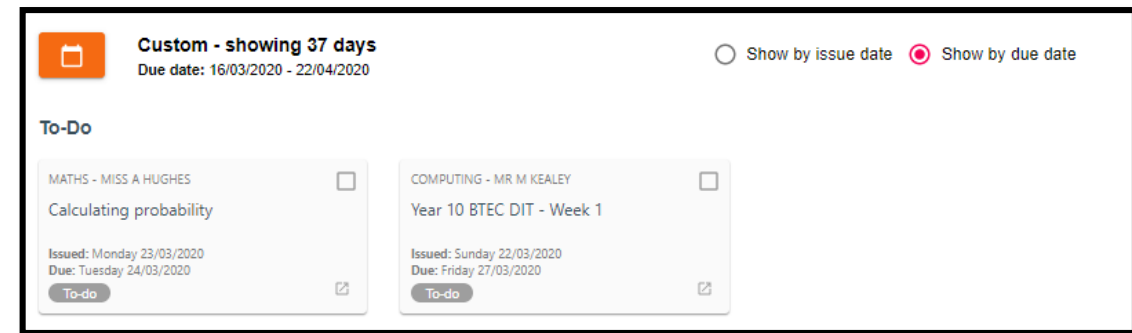
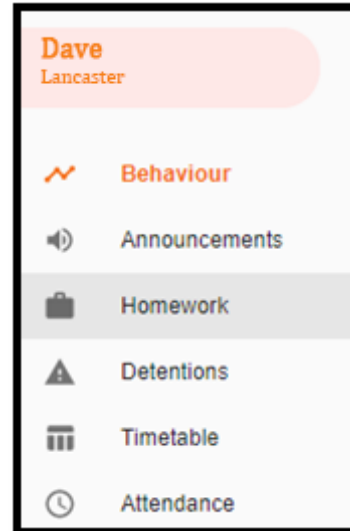
www.classcharts.com

Log on to Class Charts using your unique login name. This is printed in your independent study pack.

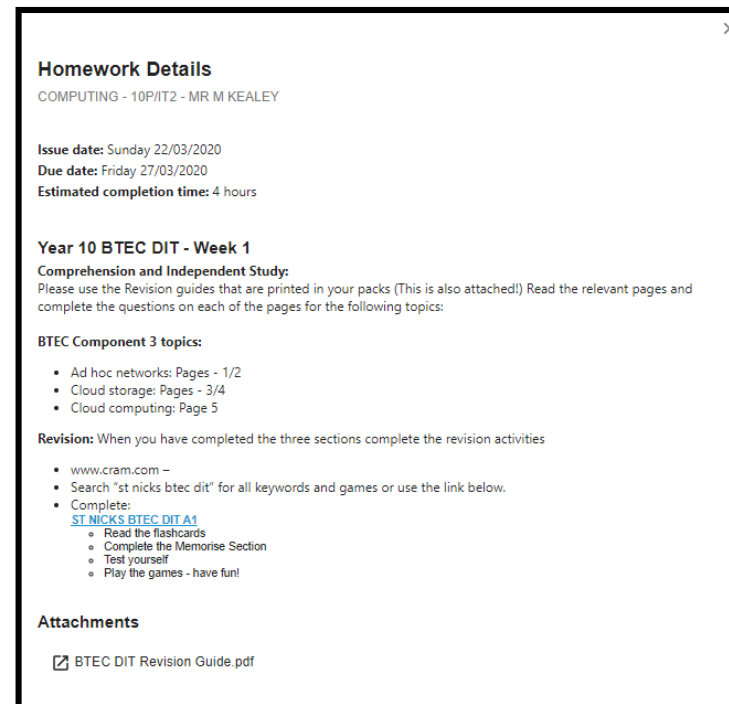
If you have lost or forgotten your code you can request a new one using the **“REPORT A CONCERN”** button on the Academy Website. A member of staff will get back to you quickly.

<http://theacademyofstnicholas.org.uk/>

REPORT A
CONCERN



When you have logged on click on **Homework** on the side menu. You will be then presented with your **To-Do** List.



You can then click on an individual item to get a full description.

This includes when it is set and when it is due.

There may also be weblinks and attachments to help you complete the tasks.

Complete:
[ST NICKS BTEC DIT A1](#)

Attachments

 [BTEC DIT Revision Guide.pdf](#)

HOW TO ACCESS YOUR TIMETABLE



Log in

Teacher

Parent

Student

Date of birth:

☒ Remember me

Log in

To log in and view your report you will need to enter the code provided to you by your teacher.

Log in with:

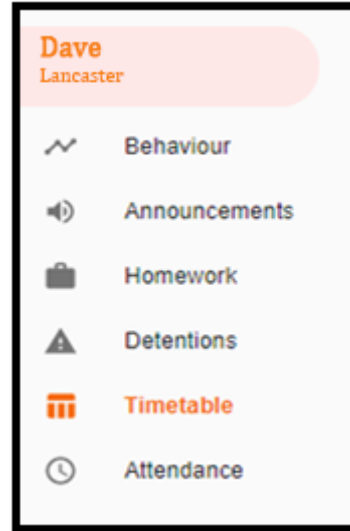
www.classcharts.com

Log on to Class Charts using your unique login name. This is printed in your independent study pack.

If you have lost or forgotten your code you can request a new one using the “**REPORT A CONCERN**” button on the Academy Website. A member of staff will get back to you quickly.

<http://theacademyofstnicholas.org.uk/>

REPORT A
CONCERN



Mar	
DATE	23 Mon
09:00 - 10:00	10p/Sc2 (Science) Miss R Alderson 1.08
10:00 - 11:00	10A/Be1 (Business S) Mrs D Holmes 2.04

When you have logged on click on **Timetable** on the side menu. You will be then presented with a daily and weekly timetables.

RETURNING COMPLETED HOMEWORK



Homework

When you log-in to **ClassCharts** click on the **Homework** Tab on the side.

Click on the **Calendar** icon to view this weeks **'To Do'** list.



This week

Due date: 30/03/2020 - 05/04/2020



This week

Due date: 30/03/2020 - 05/04/2020

☐ Show by issue date ☒ Show by due date

To-Do

ENGLISH - MISS J WATTS

Language paper 1 question 5

Issued: Monday 23/03/2020
Due: Monday 30/03/2020

To-do



R.ED - MS P YARWOOD

Homework- Information and Tasks

Issued: Monday 30/03/2020
Due: Monday 30/03/2020

To-do



CHEMISTRY - MISS B HARDMAN

C9 Crude oil and fuels revision

Issued: Tuesday 24/03/2020
Due: Monday 30/03/2020

To-do



PHYSICS - MRS G KELLY

X-Rays in Medicine

Issued: Monday 30/03/2020
Due: Monday 30/03/2020

To-do



ENGLISH - MISS J WATTS

Language paper 1 question 5

Issued: Tuesday 24/03/2020
Due: Tuesday 31/03/2020

To-do



MATHS - MISS A HUGHES

% Multipliers

Issued: Monday 30/03/2020
Due: Tuesday 31/03/2020

To-do



You will then be shown all the tasks you must complete this week.

Completed Items:

Click on the icon as shown to remove work from your to-do list.

This will also form your teachers that you have completed a task.

They will monitor the tasks and award achievement points.

If you can submit the work on **ClassCharts** or **email** it to staff using your **school email**.

RETURNING COMPLETED HOMEWORK

COMPUTING - MR M KEALEY

Year 10 BTEC DIT - Week 2

Issued: Monday 30/03/2020
Due: Thursday 02/04/2020

To-do

Click on the **Calendar** icon to view this weeks 'To Do' list.

Click on the task you wish to complete.

Submitting Work:

Many of the tasks will allow you to submit homework by **Uploading an Attachment** as shown by the **blue button** below.

Click on this to browse your computer to find the completed task.
Click

Your Attachments will be shown under
My Attachments

Completed Items:

Remember to click on the icon to remove work from your to-do list.

This will also inform your teachers that you have completed a task.

My attachments

 ICT Work Week 2.png

Homework Details

COMPUTING - 10P/IT2 - MR M KEALEY

Issue date: Monday 30/03/2020
Due date: Thursday 02/04/2020
Estimated completion time: 2 hours

Year 10 BTEC DIT - Week 2

Comprehension and Independent Study:

Please use the Revision guides that are printed in your packs (This is also attached!) Read the relevant pages and complete the questions on each of the pages for the following topics:

BTEC Component 3 topics:


- Working with others - P6
- Suitability of platforms and services - P7
- Features of Cloud Services - P8

Revision: When you have completed the three sections complete the revision activities

- www.cram.com –
- Search "st nicks btec dit" for all keywords and games or use the link below.
- Complete:
 - [ST NICKS BTEC DIT A1](#)
 - Read the flashcards
 - Complete the Memorise Section
 - Test yourself
 - Play the games - have fun!

You can now submit your notes and I will review them.

Attachments

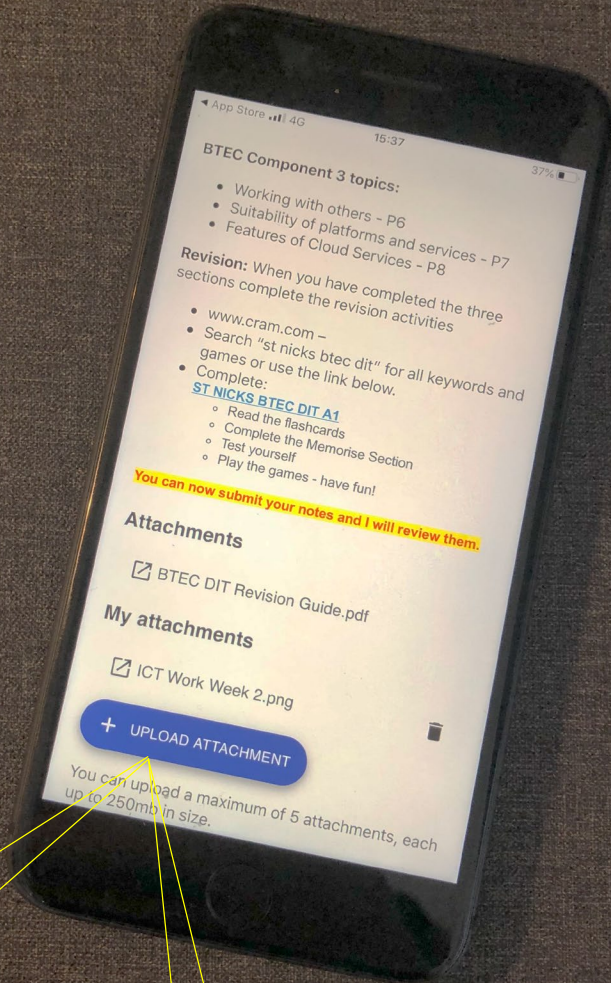
 BTEC DIT Revision Guide.pdf

My attachments

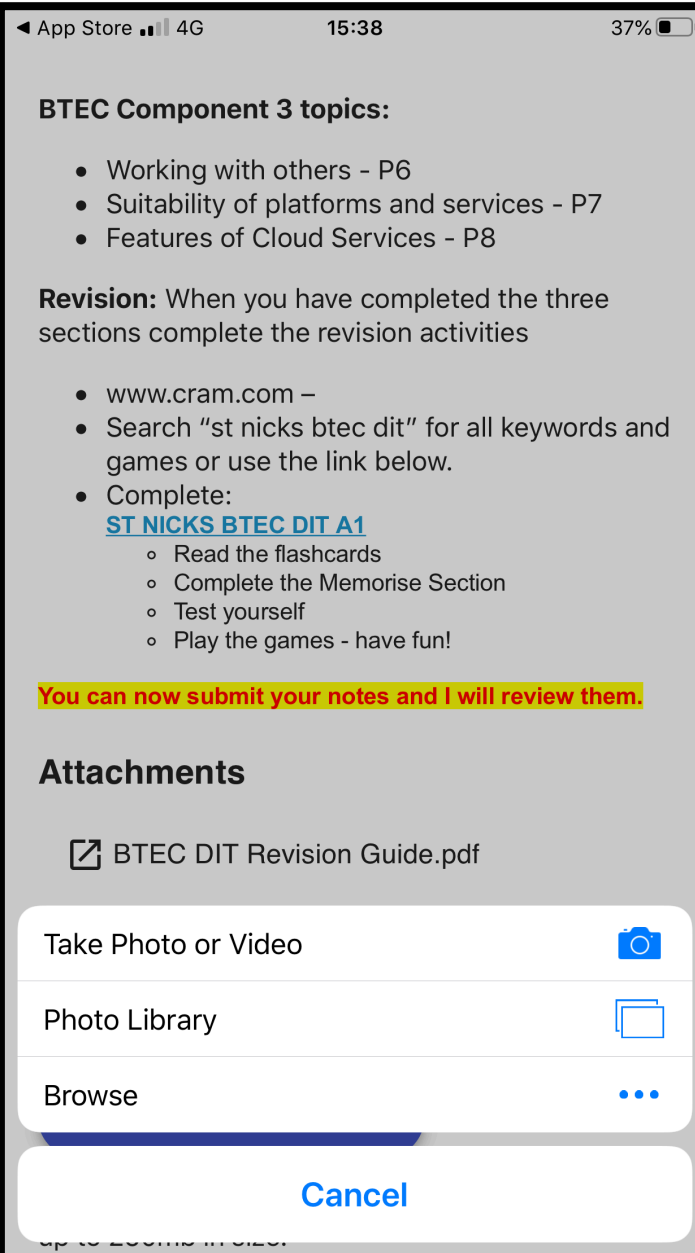
 + UPLOAD ATTACHMENT

 + UPLOAD ATTACHMENT

RETURNING HOMEWORK BY PHONE



+ UPLOAD ATTACHMENT



If you have the **App** on your **phone** or **tablet** you can also submit work or pictures of your completed tasks.

Submitting Work:

In the same way as online click on **Upload Attachment**.

It will then give you the option to either take a Photo or Video or Browse for a file.


Your Attachments will be shown under My Attachments

Completed Items:

Remember to click on the icon to remove work from your to-do list.

This will also inform your teachers that you have completed a task.

My attachments

 D2014488-2F9D-443E-B0AE-0166FBD81599.png 